

BZT52-B series Single Zener diodes in a SOD123 package Rev. 1 – 20 December 2017

Product data sheet

1 1 Product profile

1.1 General description

General-purpose Zener diodes in a SOD123 small Surface-Mounted Device (SMD) plastic package.

1.2 Features and benefits

- Total power dissipation: ≤ 590 mW
- Wide working voltage range: nominal 2.4 V to 75 V (E24 range)
- · Small plastic package suitable for surface-mounted design
- Low differential resistance
- B selection
- AEC-Q101 qualified

1.3 Applications

General regulation functions

1.4 Quick reference data

Table 1. Quick reference data

Symbol	Parameter	Conditions		Min	Тур	Max	Unit
V _F	forward voltage	I _F = 10 mA ^{[1}	1]	-	-	0.9	V
P _{tot}	total power dissipation	$T_{amb} \le 25 \ ^{\circ}C$ [2]	2]	-	-	350	mW
		[3	3]	-	-	590	mW

[1] Pulse test: $t_p \le 300 \ \mu s$; $\delta \le 0.02$.

[2] Device mounted on an FR4 Printed-Circuit Board (PCB), single-sided copper, tin-plated and standard footprint.

[3] Device mounted on an FR4 PCB, single-sided copper, tin-plated, mounting pad for cathode 1 cm²



Single Zener diodes in a SOD123 package

2 Pinning information

Table	Table 2. Pinning							
Pin	Symbol	Description	Simplified outline	Graphic symbol				
1	К	cathode ^[1]						
2	A	anode	12	1 2 006aaa152				

[1] The marking bar indicates the cathode.

3 Ordering information

Table 3. Ordering information

Type number	Package						
	Name	Description	Version				
BZT52-B2V4 to BZT52-B75 ^[1]	-	plastic surface-mounted package; 2 leads	SOD123				

[1] The series consists of 37 types with nominal working voltages from 2.4 V to 75 V.

4 Marking

Table 4. Marking Codes

Type number	Marking code						
BZT52-B2V4	D7	BZT52-B6V2	DH	BZT52-B16	DT	BZT52-B43	E6
BZT52-B2V7	D8	BZT52-B6V8	DJ	BZT52-B18	DU	BZT52-B47	E7
BZT52-B3V0	D9	BZT52-B7V5	DK	BZT52-B20	DV	BZT52-B51	E8
BZT52-B3V3	DA	BZT52-B8V2	DL	BZT52-B22	DW	BZT52-B56	E9
BZT52-B3V6	DB	BZT52-B9V1	DM	BZT52-B24	DY	BZT52-B62	EA
BZT52-B3V9	DC	BZT52-B10	DN	BZT52-B27	E1	BZT52-B68	EB
BZT52-B4V3	DD	BZT52-B11	DP	BZT52-B30	E2	BZT52-B75	EC
BZT52-B4V7	DE	BZT52-B12	DQ	BZT52-B33	E3	-	-
BZT52-B5V1	DF	BZT52-B13	DR	BZT52-B36	E4	-	-
BZT52-B5V6	DG	BZT52-B15	DS	BZT52-B39	E5	-	-

Single Zener diodes in a SOD123 package

Limiting values 5

Table 5. Limiting values

In accordance with the Absolute Maximum Rating System (IEC 60134).

Symbol	Parameter	Conditions		Min	Max	Unit
l _F	forward current			-	250	mA
I _{ZSM}	non-repetitive peak reverse current			-	see <u>Ta</u> <u>Table 9</u> Table 7	<u>)</u>
P _{ZSM}	non-repetitive peak power dissipation		[1]	-	40	W
P _{tot}	total power dissipation	T _{amb} ≤ 25 °C	[2]	-	350	mW
			[3]	-	590	mW
Tj	junction temperature			-	150	
T _{amb}	ambient temperature			-55	+150	°C
T _{stg}	storage temperature			-65	+150	°C

[1] $t_p = 100 \ \mu s$; square wave; $T_j = 25 \ ^{\circ}C$ prior to surge. [2] Device mounted on an FR4 PCB, single-sided copper, tin-plated and standard footprint.

[2] Device mounted on an FR4 PCB, single-sided copper, tin-plated and standard footprint.
 [3] Device mounted on an FR4 PCB, single-sided copper, tin-plated, mounting pad for cathode 1 cm².

Thermal characteristics 6

Table 6. Thermal characteristics

Symbol	Parameter	Conditions		Min	Тур	Max	Unit
R _{th(j-a)}	thermal resistance from junction	in free air]	-	-	350	K/W
to amb	to ambient]	-	-	210	K/W
R _{th(j-sp)}	thermal resistance from junction to solder point	[3]]	-	-	55	K/W

[1] Device mounted on an FR4 Printed-Circuit Board (PCB), single-sided copper, tin-plated and standard footprint.

[2] [3] Device mounted on an FR4 PCB, single-sided copper, tin-plated, mounting pad for cathode 1 cm²

Soldering point of cathode tab.

Characteristics 7

Table 7. Characteristics

 $T_i = 25$ °C unless otherwise specified.

Symbol	Parameter	Conditions		Min	Тур	Max	Unit
V _F	forward voltage	I _F = 10 mA	[1]	-	-	0.9	V

[1] Pulse test: $t_p \le 300 \ \mu s$; $\delta \le 0.02$.

Single Zener diodes in a SOD123 package

Table 8. Characteristics per type; BZT52-B2V4 to BZT52-B24

 T_j = 25 °C unless otherwise specified.

BZT52 -xxx	i2 Sel Working Maximum differential V _Z (V); resistance r _{dif} (Ω)		I	Revers current I _R (μΑ)		Tempe coeffic S _Z (mV	ient	Diode capacitance C _d (pF) ^[1]	Non- repetitive peak reverse current		
		l _Z = 5 i	mA	I _Z = 1 mA	I _Z = 5 mA			l _Z = 5 m	۱A		I _{ZSM} (А) ^[2]
		Min	Мах	Max	Мах	Мах	V _R (V)	Min	Мах	Мах	Мах
2V4	В	2.35	2.45	400	85	50	1	-3.5	0.0	450	6.00
2V7	В	2.65	2.75	500	83	20	1	-3.5	0.0	450	6.00
3V0	В	2.94	3.06	500	95	10	1	-3.5	0.0	450	6.00
3V3	В	3.23	3.37	500	95	5	1	-3.5	0.0	450	6.00
3V6	В	3.53	3.67	500	95	5	1	-3.5	0.0	450	6.00
3V9	В	3.82	3.98	500	95	3	1	-3.5	0.0	450	6.00
4V3	В	4.21	4.39	500	95	3	1	-3.5	0.0	450	6.00
4V7	В	4.61	4.79	500	78	3	2	-3.5	0.2	300	6.00
5V1	В	5.00	5.20	480	60	2	2	-2.7	1.2	300	6.00
5V6	В	5.49	5.71	400	40	1	2	-2.0	2.5	300	6.00
6V2	В	6.08	6.32	150	10	3	4	0.4	3.7	200	6.00
6V8	В	6.66	6.94	80	8	2	4	1.2	4.5	200	6.00
7V5	В	7.35	7.65	80	10	1	5	2.5	5.3	150	4.00
8V2	В	8.04	8.36	80	10	0.7	5	3.2	6.2	150	4.00
9V1	В	8.92	9.28	100	10	0.5	6	3.8	7.0	150	3.00
10	В	9.80	10.20	70	10	0.2	7	4.5	8.0	90	3.00
11	В	10.80	11.20	70	10	0.1	8	5.4	9.0	85	2.50
12	В	11.80	12.20	90	10	0.1	8	6.0	10.0	85	2.50
13	В	12.70	13.30	110	10	0.1	8	7.0	11.0	80	2.50
15	В	14.70	15.30	110	15	0.05	10.5	9.2	13.0	75	2.00
16	В	15.70	16.30	170	20	0.05	11.2	10.4	14.0	75	1.50
18	В	17.60	18.40	170	20	0.05	12.6	12.4	16.0	70	1.50
20	В	19.60	20.40	220	20	0.05	14	14.4	18.0	60	1.50
22	В	21.60	22.40	220	25	0.05	15.4	16.4	20.0	60	1.25
24	В	23.50	24.50	220	30	0.05	16.8	18.4	22.0	55	1.25

[1] f = 1 MHz; $V_R = 0 V$ [2] $t_p = 100 \ \mu s; T_{amb} = 25 \ ^{\circ}C$

BZT52-B_SER

Single Zener diodes in a SOD123 package

$T_{j} = 25 ^{\circ}$	C unle	ss other	wise sp	ecified.							
BZT52 -xxx	2 Sel Working voltage V _Z (V);		Maximum differential resistance r _{dif} (Ω)		current		Temperature coefficient S _Z (mV/K);		Diode capacitance C _d (pF) ^[1]	Non- repetitive peak reverse current	
		I _Z = 2	mA	I _Z = 1 mA	l _Z = 5 mA			l _Z = 5 n	۱A		I _{ZSM} (А) ^[2]
		Min	Max	Max	Max	Мах	V _R (V)	Min	Max	Мах	Мах
27	В	26.5	27.5	250	40	0.05	18.9	21.4	25.3	50	1.0
30	В	29.4	30.6	250	40	0.05	21.0	24.4	29.4	50	1.0
33	В	32.3	33.7	250	40	0.05	23.1	27.4	33.4	45	0.9
36	В	35.3	36.7	250	60	0.05	25.2	30.4	37.4	45	0.8
39	В	38.2	39.8	300	75	0.05	27.3	33.4	41.2	45	0.7
43	В	42.1	43.9	325	80	0.05	30.1	37.6	46.6	40	0.6
47	В	46.1	47.9	325	90	0.05	32.9	42.0	51.8	40	0.5
51	В	50.0	52.0	350	100	0.05	35.7	46.6	57.2	40	0.4

Table 9. Characteristics per type; BZT52-B27 to BZT52-B51

[1] f = 1 MHz; $V_R = 0 V$ [2] $t_p = 100 \ \mu s; T_{amb} = 25 \ ^{\circ}C$

Table 10. Characteristics per type; BZT52-B56 to BZT52-B75

 T_i = 25 °C unless otherwise specified.

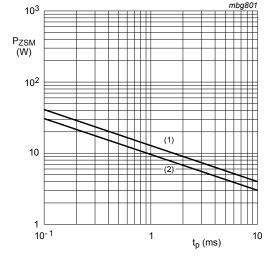
BZT52 -xxx	Sel	Worki voltag V _Z (V)	je	Maximum differential resistance r _{dif} (Ω)		Reverse current I _R (µA)		t coefficient		Diode capacitance C _d (pF) ^[1]	Non- repetitive peak reverse current I _{ZSM} (A) ^[2]
		I _Z = 2	mA	l _Z = 0.5 mA	I _Z = 2 mA			l _Z = 5 mA		= 5 mA	
		Min	Max	Max	Max	Мах	V _R (V)	Min	Max	Мах	Мах
56	В	54.9	57.1	375	120	0.05	39.2	52.2	63.8	40	0.30
62	В	60.8	63.2	400	140	0.05	43.4	58.8	71.6	35	0.30
68	В	66.6	69.4	400	160	0.05	47.6	65.6	79.8	35	0.25
75	В	73.5	76.5	400	175	0.05	52.5	73.4	88.6	35	0.20

[1] f = 1 MHz; $V_R = 0 V$ [2] $t_p = 100 \ \mu s; T_{amb} = 25 \ ^{\circ}C$

Nexperia

BZT52-B series

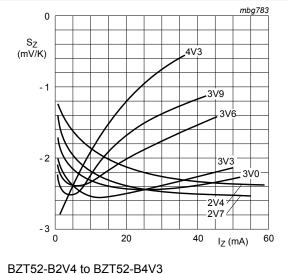
Single Zener diodes in a SOD123 package



(1) $T_i = 25 \degree C$ (prior to surge)

(2) $T_i = 150 \degree C$ (prior to surge)

Figure 1. Non-repetitive peak reverse power dissipation as a function of pulse duration; maximum values



 $T_i = 25 \degree C$ to 150 $\degree C$

Figure 3. Temperature coefficient as a function of working current; typical values

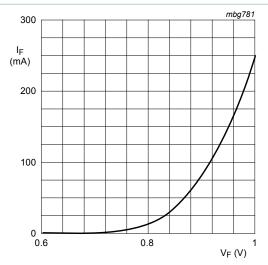
Test information 8

8.1 Quality information

This product has been qualified in accordance with the Automotive Electronics Council (AEC) standard Q101 - Stress test qualification for discrete semiconductors, and is suitable for use in automotive applications.

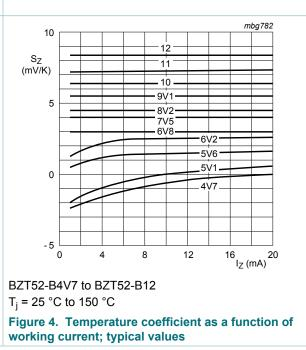
BZT52-B_SER **Product data sheet**

© Nexperia B.V. 2017. All rights reserved



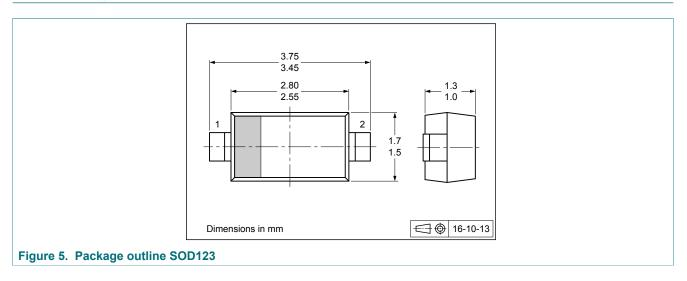




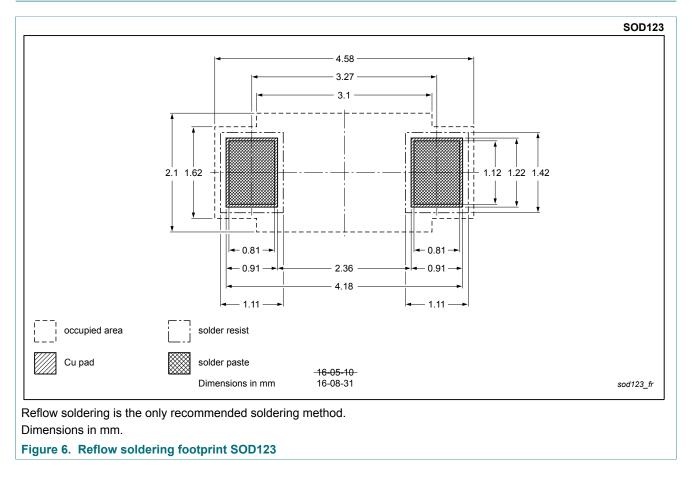


Single Zener diodes in a SOD123 package

9 Package outline



10 Soldering



BZT52-B_SER
Product data sheet

© Nexperia B.V. 2017. All rights reserved.

Single Zener diodes in a SOD123 package

11 Revision history

Table 11. Revision history							
Document ID	Release date	Data sheet status	Change notice	Supersedes			
BZT52-B_SER v.1	20171220	Product data sheet	-	-			

Single Zener diodes in a SOD123 package

12 Legal information

12.1 Data sheet status

Document status ^{[1][2]}	Product status ^[3]	Definition
Objective [short] data sheet	Development	This document contains data from the objective specification for product development.
Preliminary [short] data sheet	Qualification	This document contains data from the preliminary specification.
Product [short] data sheet	Production	This document contains the product specification.

Please consult the most recently issued document before initiating or completing a design. [1]

The term 'short data sheet' is explained in section "Definitions".

[2] [3] The product status of device(s) described in this document may have changed since this document was published and may differ in case of multiple devices. The latest product status information is available on the Internet at URL http://www.nexperia.com.

12.2 Definitions

Draft — The document is a draft version only. The content is still under internal review and subject to formal approval, which may result in modifications or additions. Nexperia does not give any representations or warranties as to the accuracy or completeness of information included herein and shall have no liability for the consequences of use of such information.

Short data sheet — A short data sheet is an extract from a full data sheet with the same product type number(s) and title. A short data sheet is intended for quick reference only and should not be relied upon to contain detailed and full information. For detailed and full information see the relevant full data sheet, which is available on request via the local Nexperia sales office. In case of any inconsistency or conflict with the short data sheet, the full data sheet shall prevail.

Product specification - The information and data provided in a Product data sheet shall define the specification of the product as agreed between Nexperia and its customer, unless Nexperia and customer have explicitly agreed otherwise in writing. In no event however, shall an agreement be valid in which the Nexperia product is deemed to offer functions and qualities beyond those described in the Product data sheet.

12.3 Disclaimers

Limited warranty and liability - Information in this document is believed to be accurate and reliable. However, Nexperia does not give any representations or warranties, expressed or implied, as to the accuracy or completeness of such information and shall have no liability for the consequences of use of such information. Nexperia takes no responsibility for the content in this document if provided by an information source outside of Nexperia. In no event shall Nexperia be liable for any indirect, incidental, punitive, special or consequential damages (including - without limitation lost profits, lost savings, business interruption, costs related to the removal or replacement of any products or rework charges) whether or not such damages are based on tort (including negligence), warranty, breach of contract or any other legal theory. Notwithstanding any damages that customer might incur for any reason whatsoever, Nexperia's aggregate and cumulative liability towards customer for the products described herein shall be limited in accordance with the Terms and conditions of commercial sale of Nexperia

Right to make changes - Nexperia reserves the right to make changes to information published in this document, including without limitation specifications and product descriptions, at any time and without notice. This document supersedes and replaces all information supplied prior to the publication hereof.

Applications — Applications that are described herein for any of these products are for illustrative purposes only. Nexperia makes no representation or warranty that such applications will be suitable for the specified use without further testing or modification. Customers are responsible for the design and operation of their applications and products using Nexperia products, and Nexperia accepts no liability for any assistance with applications or customer product design. It is customer's sole responsibility to determine whether the Nexperia product is suitable and fit for the customer's applications and products planned, as well as for the planned application and use of customer's third party customer(s). Customers should provide appropriate design and operating safeguards to minimize the risks associated with their applications and products. Nexperia does not accept any liability related to any default, damage, costs or problem which is based on any weakness or default in the customer's applications or products, or the application or use by customer's third party customer(s). Customer is responsible for doing all necessary testing for the customer's applications and products using Nexperia products in order to avoid a default of the applications and the products or of the application or use by customer's third party customer(s). Nexperia does not accept any liability in this respect.

Limiting values — Stress above one or more limiting values (as defined in the Absolute Maximum Ratings System of IEC 60134) will cause permanent damage to the device. Limiting values are stress ratings only and (proper) operation of the device at these or any other conditions above those given in the Recommended operating conditions section (if present) or the Characteristics sections of this document is not warranted. Constant or repeated exposure to limiting values will permanently and irreversibly affect the quality and reliability of the device.

Terms and conditions of commercial sale — Nexperia products are sold subject to the general terms and conditions of commercial sale, as published at http://www.nexperia.com/profile/terms, unless otherwise agreed in a valid written individual agreement. In case an individual agreement is concluded only the terms and conditions of the respective agreement shall apply. Nexperia hereby expressly objects to applying the customer's general terms and conditions with regard to the purchase of Nexperia products by customer.

No offer to sell or license - Nothing in this document may be interpreted or construed as an offer to sell products that is open for acceptance or the grant, conveyance or implication of any license under any copyrights, patents or other industrial or intellectual property rights.

Suitability for use in automotive applications - This Nexperia product has been qualified for use in automotive applications. Unless otherwise agreed in writing, the product is not designed, authorized or warranted to be suitable for use in life support, life-critical or safety-critical systems or equipment, nor in applications where failure or malfunction of an Nexperia product can reasonably be expected to result in personal injury, death or severe property or environmental damage. Nexperia and its suppliers accept no liability for inclusion and/or use of Nexperia products in such equipment or applications and therefore such inclusion and/or use is at the customer's own risk

Product data sheet

BZT52-B SER

All information provided in this document is subject to legal disclaimers. Rev. 1 - 20 December 2017

© Nexperia B.V. 2017. All rights reserved

9/11

Single Zener diodes in a SOD123 package

Quick reference data — The Quick reference data is an extract of the product data given in the Limiting values and Characteristics sections of this document, and as such is not complete, exhaustive or legally binding.

Export control — This document as well as the item(s) described herein may be subject to export control regulations. Export might require a prior authorization from competent authorities.

Translations — A non-English (translated) version of a document is for reference only. The English version shall prevail in case of any discrepancy between the translated and English versions.

12.4 Trademarks

Notice: All referenced brands, product names, service names and trademarks are the property of their respective owners.

Nexperia

BZT52-B series

Single Zener diodes in a SOD123 package

Contents

1	1 Product profile	1
1.1	General description	1
1.2	Features and benefits	1
1.3	Applications	1
1.4	Quick reference data	1
2	Pinning information	2
3	Ordering information	2
4	Marking	2
5	Limiting values	
6	Thermal characteristics	3
7	Characteristics	3
8	Test information	6
8.1	Quality information	6
9	Package outline	
10	Soldering	
11	Revision history	8
12	Legal information	

Please be aware that important notices concerning this document and the product(s) described herein, have been included in section 'Legal information'.

© Nexperia B.V. 2017.

All rights reserved.

For more information, please visit: http://www.nexperia.com For sales office addresses, please send an email to: salesaddresses@nexperia.com

Date of release: 20 December 2017 Document identifier: BZT52-B_SER